



Truck-mounted concrete pumps

The intelligent power packages

Pumps that make construction dreams become reality

Height, range, dimensions, quality and economic efficiency – Convenient operation included

As a child, did you ever stand on a construction site with eyes wide open watching the construction machines in action for hours on end? Our engineers did too!

The fascination of construction is watching ideas that were jotted on a piece of paper come to fruition piece by piece. Both man and machine must perform their work 100 per cent in order for the project to be successful. It is our fascination for our work that continuously motivates us to develop extremely economical high-performance products for global construction, underground work and civil engineering projects.



No two jobs are the same

Our application reports are more like travelogues, which is no wonder because Putzmeister truck-mounted concrete pumps are highly rated all over the world:

"Railway connection for Tibet – Delivery of pumped concrete at a height of 5,000 m". The exertions are great for both man and machine but the Putzmeister truck-mounted concrete pump easily keeps the pace at a height of 5,000 m.

"Expansion of Frankfurt airport: Large-scale concreting of the rolling bridges for the Northwest landing runway". The West Bridge was concreted efficiently and on schedule as a result of exact planning of the locations of the four large boom pumps by Putzmeister. The superstructure was tackled using one 63-5, one 62-6 and two 58-5 machines.

"Oil refinery in Jamnagar: Four truckmounted concrete pumps in action". The first New Generation Putzmeister 42-5 is used for concreting one of the largest refineries in the world, located in West India. Together with three 36 type pumps from the existing vehicle fleet, the "new" addition pumped reliably throughout the day and night.

Tasks performed on construction sites are both varied and complex – definitely a job for the specialists.

Putzmeister offers all the relevant expertise and solutions.





Work with Putzmeister, because everything fits


A vision is only good when it is feasible – we make it happen

We cannot assume responsibility for managing your projects but can make a significant contribution to ensuring they succeed: With distributor booms between 20 and 63 m in length that cover a wide range of horizontal and vertical reaches encountered in all customary truck-mounted concrete pump applications. With folding types flexibly adapted to the application and vehicles that are so compact that the route to the site of concrete placement never seems like an obstacle course. With low-wearing materials and a machined finish that can withstand even prolonged periods of intensive operation.



You will also appreciate the speed with which the machine is set up and dismantled, along with the silent low-wearing pumping process and simple, ergonomically advanced operation. All of this is combined with a wide selection of efficient pumps that boast an array of components adapted perfectly to one another in a re-fined geometry.

The bottom line: Investing in high-performance products from Putzmeister always pays dividends. Twinned with a high resale value, the total sum of the purchase price together with lower energy, maintenance and service costs over the long life of the machine, make the investment more than worthwhile.






Putzmeister through and through

Quality that you can rely on, day after day

Do you have high expectations of your machinery? We do too because it is our job to develop and produce construction machinery that delivers an outstanding performance every day on the construction site, satisfies all technical requirements and leaves nothing to be desired in terms of user-friendliness. We could sit back with a sense of self-satisfaction, but we don't because we want to design lighter, stronger distributor booms to allow you to utilise your weight reserves for equipment and accessories. Also, we do not like to take wear for granted. Our restlessness has led to the continuous further development of our products as well as the use of innovative 3D-CAD programs, FE analyses, welding robots for creating perfect welded seams and feedback from our customers to assist in the implementation process.









Harder than reality

The most important thing of all is that innovations are proven in practice. Up to now, our products have already been through the mill. Extensive tests make sure that on the construction site, there is one thing you can rely on without a shadow of a doubt: Your Putzmeister machine.

- Lifetime simulations for placing booms
- Wear tests for delivery lines, spectacle wear plates, etc.
- Pulse tests and burst pressure tests
 for delivery and hydraulic hoses
- Climate, temperature and spray water tests for all machines and their components
- **Comprehensive field tests** for the entire machine



Outstanding placing booms

Anyone who has a choice of options can select the best one

Not only can you choose between different vertical reaches, but also between a selection of booms with 4, 5 or 6 arms in a Z-fold system, roll Z-fold system or Z-roll fold system to increase flexibility and versatility in practical applications.

Streamlined kinematics on all models are designed to make optimal use of the space available in the working area.

Distributor booms from Putzmeister are manufactured exclusively from components with a high resistance to wear and parts that are close to maintenance free. Special components have been omitted in favour of standard components. Good accessibility makes service and repair work quicker, easier and more efficient.



Benefits at a glance

- Choice between different reaches and booms with 4, 5 or 6 arms in Z fold system, roll-Z fold system or Z-roll fold system for greater flexibility and versatility in all applications
- Virtually no dead zones on either folding type
- Distributor booms manufactured from low-wear, low-maintenance components

- Good accessibility to all components
- Boom control with direct response characteristics
- Minimal boom vibrations ensure comfortable handling
- EBC (Ergonic® Boom Control) for damping vibrations, restricting the working area and one-handed control

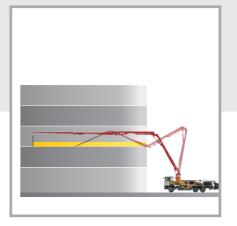
Optimal design for you


Putzmeister booms are designed according to the main application requirements in the respective boom classes.

Not only are 4-arm booms generally sufficient in the small boom classes, but are also beneficial as they are lighter, and the truck can therefore carry a higher load in accessories. They are also easier to operate. With 4-arm booms the Z-fold and the roll Z-fold demonstrate the advantage of their great flexibility (excellent access to tight spaces, virtually no dead zones).

5- and 6-arm booms are particularly suited to where more flexibility is required. The application area of the machine increases considerably, e.g. when concreting top floors, or between the floors of buildings.

The roll Z-fold is particularly suitable here, as it is designed for 5-arm booms, but also has the advantages of the Z-fold.





Extremely responsive operation

Even in tight spaces the direct response characteristics of the boom control and the low weight ensure accurate and convenient working progress. Minimised boom vibrations make concrete placement easier and ensure greater safety, even at high delivery

rates. The optional EBC (Ergonic[®] Boom Control) offers fully electronic control of the distributor booms for even greater operating comfort. One of the features of the EBC is that the boom can be operated even more smoothly in one-handed mode using one joystick. Restricting the working area and locking the boom arms in position increases operational safety. Additional vibration damping ensures smooth guidance of the end hose and makes life easier for the machine operator.

More ways to keep you on the safe side

ESC extends your operating radius

10

Set-up even more compact: In addition to the standard support, ESC offers new space-saving support variants. **Extend your working range:** Positioning arm 1 vertically creates a larger swiveling range.

Below is an example of the wide range of options available, based on the 38-5:

Stability in the smallest space

Job sites often have only limited set-up conditions, because they are in built-up areas or on heavily-used roads. Whether or not truck-mounted concrete pumps can be used therefore depends largely on the support dimensions. OSS (One Side Support) and ESC (Ergonic[®] Setup Control) offer distinct advantages here:

- Dramatically-reduced support widths when using ESC and OSS
- Flexible range of applications
- Fewer obstructions of the surrounding area, such as traffic







42-5 with and without OSS or ESC

Lo*, L1*, L2*/Ro*, R1*, R2* (frontal)









Pumps that can handle almost any kind of concrete

Many mixes are special – Putzmeister pumps are too

Flowing concrete wears anything it comes into contact with. Abrasion and other damage to components such as hoppers, transfer tubes, agitators, and delivery lines are unavoidable. The extent of the wear depends on the composition of the concrete. Concrete differs significantly from country to country and even within a country.

The ingenious geometry of Putzmeister concrete pumps was designed for all standard concretes. Delivery and drive cylinders operate in perfect harmony with one another to ensure the machine performs outstandingly in combination with all other components. As a result, our pumps can deliver heavy concrete at output rates of up to 200 m3/h with ease.

Specific details such as durable delivery pistons, series standard chrome-plated delivery cylinders and the S transfer tube system designed by Putzmeister ensure that all machines are able to withstand long periods of intensive use.

The S transfer tube – the wear-resistant transfer tube that ensures the coarsest mixes are delivered in an even flow

The S transfer tube is used for good reason in truck-mounted concrete pumps from Putzmeister. The impressive tube is highly versatile in delivering difficult concrete mixes such as hydro-concrete or mixes consisting of broken quartz, granite or basalt.

In order to handle such wear-intensive materials, particular emphasis was placed on a long service life. The S transfer tube has therefore been reinforced with additional welding, the service intervals are considerably longer and the availability of the machine is greater than other systems. One other advantage is the quick, smooth switchover process, which ensures a virtually continuous flow of concrete and minimises vibrations on the machine.



Examples of concrete mixes from 4 countries (from left to right): rounded gravel from Austria, broken stones from India and Dubai, the sample of aggregate from Turkey on the far right was particularly sharp and hard. The grading curves of the aggregate range from fine (bottom) to coarse (top).



Technical data – Pumps

Туре		Output m³/h	Pressure bar	Stroke mm	Cylinder Ø mm	Strokes/ min
	09 H	90	78	1 400	230	26
	11 H	110	78	1400	230	32
	11 H LS	110	85	1 400	250	27
	14 H	140/88*	70/112*	2100	230	27/17*
	16 H	160/108*	85/130*	2100	230	31/21*
	16 H LS	160	85	2100	250	26
	20 H	200	85	2100	280	26
Saniermobil	1 409 S	90/56*	70/112*	1 400	230	26/16*
Moli	2110 HP	106/69*	150/220*	2100	200	26/18*
Moli	2116 H	160/108*	85/130*	2100	230	31/21*
RoLine	06	58	25	-	-	35


Note: Large cylinder volumes have already proven successful as they reduce the change-over frequency, wear and increase smooth running. The boom operates more smoothly owing to the smaller number of change-overs.

All data theoretical maximum values

* rod side / piston side - Max. delivery rates and max. delivery pressures cannot be operated at the same time. Standard boom pipework: pressure up to max. 85 bar

Advantages of the S transfer tube:

- Operates quickly and quietly even on viscous, wear-intensive and coarse-grained mixes
- Long service life and service intervals ensure a high degree of machine availability
- Extended machine lifetime due to welded wear layer
- **Simple replacement** of the gate valve whenever required
- Optimised switch over process and fewer vibrations on the machine and boom thanks to the computer-controlled hydraulic system (EPS)



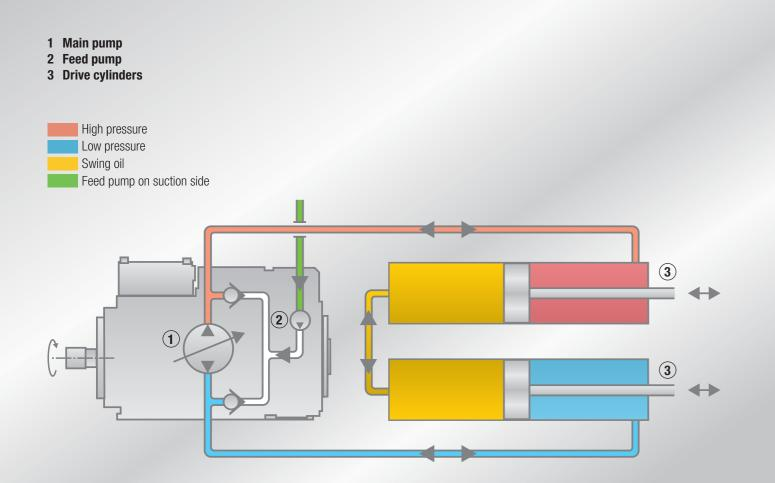
Efficient drive for economical operation

Free-flow hydraulics – save fuel at full power in a closed system

Today concrete pumps are predominantly operated by hydraulic systems. Putzmeister places its trust in the benefits of free-flow hydraulics because the most important performance factors are the concrete pressure, low-loss oil delivery and costs.

When large quantities of concrete are pumped, large quantities of oil also flow inside the hydraulic system. More power is transferred inside a closed free-flow hydraulic circuit because the oil is conveyed from the pump to the drive cylinders with minimal losses. The adapted hydraulic system ensures extremely powerful interaction be-

tween components because the oil ratio is perfect. Compared to an open circuit, this ingenious drive technology requires significantly less oil and does not generate as much heat. The system is also economical to operate because it achieves a high degree of energy efficiency and is easy to service.





Benefits of free-flow hydraulics at a glance

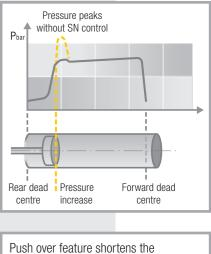
- **More power** and less energy lost
- High efficiency
- While valves interrupt the oil flow in other systems, the intelligent control directs the oil into the drive

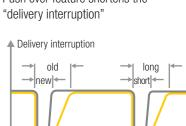
Work more conveniently and economically with the SN control and push over feature

Putzmeister concrete pumps are renowned for their smooth filling characteristics. Primarily responsible are the so-called SN (Surge Neutraliser) control and push over feature, which optimise switchover procedures and avoid wear-intensive peaks in pressure, extending the service life of the drive, delivery line and mounting.

The output flow rate is only interrupted momentarily because the start of the piston stroke and powerful transfer tube changeover process interact perfectly. An infinitely variable regulator meters the concrete quantity sensitively with maximum pressure even at the slowest delivery rates. One significant side effect is that the end hose is guided more smoothly and easily.

- cylinders without significant losses
- Expensive control blocks are not **required** which avoids the oil heating up and makes servicing easier
- Powerful, convenient operation due to good ratio





Electronic pump controls for perfect concrete delivery

EPS – Ergonic[®] Pump System – user-friendly, economical, extremely productive and a standard feature on all BSF piston pumps

Ergonic[®] inside essentially means the optimised, fully electronic control and regulation of concrete pumps, engines and distributor booms. How do you benefit? Your machines are ready to use more quickly, achieve a higher placement speed, operate economically and are resistant to wear. EPS (Ergonic® Pump System) regulates operation of the concrete pump and the truck engine and a computer-assisted control is installed in place of the hydraulic control. The effect: Fewer hydraulic components, less wear, less energy consumption and the pumping process is guieter and more balanced. Vibrations on the boom and machine

are reduced, which not only preserves the concrete pump and the vehicle, it also creates a better environment for residents and construction workers. EPS ensures the pump operates more quietly, even if the delivery rate is high.



An important component of EPS: EOC (Ergonic[®] Output Control)

EOC is fundamentally important for efficient operation and cost savings. EOC controls the engine speed with lower fuel consumption, wear and noise, so unfavourable operation ranges are automatically avoided. The machine operator adjusts the delivery rate of the pump directly using a rotary knob on the radio remote control and the EOC selects the perfect speed. It is not possible to set the minimum de-livery rate and the engine speed to full throttle at the same time with EOC. If the boom is not moved and the pump is off, the engine decreases to idling speed, which can save up to 10 per cent fuel.

The advantages of EPS at a glance

- Low wear
- Vibrations in the machine and boom are reduced
- Optimised, smooth pumping process
- Includes EOC (Ergonic® Output Control) regulates the engine to the perfect speed to minimise fuel consumption, wear and noise
- Fault management via EGD (Ergonic[®] Graphic Display)
- Fewer components and therefore lower service costs
- Convenient radio remote control incl. replacement cable remote control
- Practical and reliable fault management
- High degree of machine availability due to high-quality components and easy access to data via optional Ergonic® Tele Service (ETS) for rapid (remote) diagnosis



Maximum transparency and clear layout

The driver can view all the relevant machine data and adjust individual parameters on the EGD (Ergonic[®] Graphic Display). Thanks to a reliable fault management system, the machine can be fully operational in the event of a fault, and even in some emergency situations. If non safety-relevant components such as sensors fail, they can be switched off allowing you to continue working undisturbed. Up-to-date feedback and system information for the machine appear in real time on the display.**

Radio remote control with display for greater user-friendliness

The radio remote control allows you to conveniently control the boom as well as monitor and adjust different machine pa-rameters. Rotary knobs and push buttons make it easier for the machine operator to control the boom and pump. Current messages and system information are shown directly on the clearly structured display, and the strength of the radio signal and charge status of the battery is indicated via bars.* Relevant machine data, such as engine RPM, oil temperature, concrete pressure, delivery rate, pressure and volume limit can be quickly called up.

Features such as setting operation limits and switching the vibrator on or off can also be set from the radio remote, and when the EBC operation is activated, it is possible to control the boom with only one joystick. Ergonomic one-handed control then gives the machine operator a great deal of freedom of movement.

- * If the radio remote control cannot be used, the standard ca-ble remote control supplied with the machine represents an adequate replacement (not for machines with Ergonic 2.0).
- ** Not for machines with Ergonic 2.0





Left side



Electronic boom control for greater operating comfort

EBC – Ergonic[®] Boom Control – quiet, accurate, safe concreting

The EBC optional module (optional up to 50 m class, standard from 60 m class) is a revolutionary development in the operation of booms. In one-handed mode, the boom can be positioned conveniently, silently and accurately using the joystick control. The machine operator no longer has to change hand position or individually control each boom section can therefore concentrate on more important things.*

If space is restricted when concreting low buildings or narrow formwork, the machine offers a higher degree of operational safety and productivity. Other advantages include an intelligent working range restriction feature, the storage of preferred positions and vibration damping of the boom, which all ensure that the end hose remains stable.

* Important note

Ergonic® Boom Control makes work easier and optimises processes, but is not a safety function. The operator remains responsible for his work

The advantages of EBC at a glance

- Precise concrete placement, even with high output
- Defining critical working areas reduces risks
- The convenient, ergonomic onehanded control makes the work of the operator easier and ensures the height remains constant when moving the end hose in a horizontal position
- Quicker machine readiness and greater user-friendliness due to optimised, semi-automatic folding and unfolding process
- More stable end hose thanks to vibration damping

EBC Basic vibration damping for increased productivity

The steady end hose can be moved easily and the concrete is cleanly inserted. The arm speed can be defined by each individual customer. The convenient fold-in and fold-out aid with automatic support cradle function reliably prevents damage to boom and vehicle.

EBC Plus* - Full control in one hand

The working range of the boom can be controlled and limited down to the tiniest detail by the programmable slewing gear and vertical corridor, as well as by the limiting and locking of individual arms. Add to that the ability to define the boom speed individually.

* In addition to FBC Basic

ergonic

Working range restriction for increased operational safety


It is possible to define limits for the working and movement range of the boom. This range is not exceeded during concreting. When the machine is used to concrete inside low buildings, this function makes the work of the operator much easier.

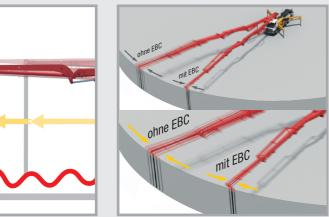


One-handed control for easier working


When EBC mode is activated, it is possible to control the boom horizontally and vertically using the ergonomic one-handed control. The machine operator does not have to change hand position or switch to each individual arm.

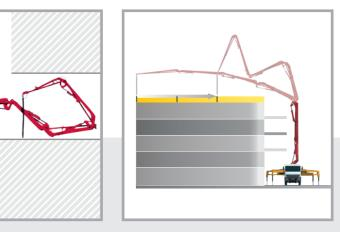






EBC Basic: EBC reduces the vertical movement of the boom to approx. one third, while dampening the deflections of the end hose in all directions.





Locked arm positions for greater userfriendliness

If required, the first two arms can be locked in position and will remain there, regardless of how the remaining arms are moved. A preferred position can be set for the last arm. This position is maintained during concreting.

Ingenious right down to the last detail

delivery lines

How do you benefit?

pump.

Putzmeister delivery lines wear evenly

from the feeder container to the boom tip.

This means that pipes subjected to higher

loads have a more wear-resistant design

You can usually replace the delivery line

of individual pipes, which not only saves time and money; it also increases the

completely without affecting the useful life

availability of your truck-mounted concrete

than those subjected to lower loads.

Virtually indispensable – The comprehensive Putzmeister equipment

Components that pay dividends Even wear of every time they are used

The quality of installed components such as delivery lines and other wear parts is tailored to your requirements. You have the choice of selecting between different quality categories, depending on the load from different materials, special compression ratios or local conditions, for example. All have one thing in common: They are very economical in terms of service life and purchase costs.



Benefits at a glance

- Almost identical useful life of all individual components in the delivery line
- Components can be replaced together without loss
- Delivery lines available in 3 variants that cover individual requirements:
 - PM 40 single-layer pipes
 - PM 2520 two-layer pipes that last up to 5 times longer than the PM 40
 - PM 2520 Proline two-layer pipes that last up to 10 times longer than the PM 40

Clever and practical design – a comprehensive range of equipment choices are available to you as standard or options, all in the typical Putzmeister quality.


EPS (Ergonic [®] Pump System)	Additional cable remote control	Hard metal wear parts
EGD (Ergonic [®] Graphic Display with fault management)	Cable remote control	Centralised lubrication system for hopper and arm assembly
ESC (Ergonic [®] Setup Control) or OSS (One Side Support)	Water tank with large volumes	Lighting systems
EBC (Ergonic [®] Boom Control)	Water tank with large volumes	Storage systems
EQV (end-hose squeeze valve)	Ergonomic working platform	High-pressure and flushing water pump
Radio remote control with display	Diesel tank in one rear support leg	
Connections for emergency supply	Chromium-plated delivery cylinders	

And much more...





The pneumatically operated end hose shut-off valve (EQV) interrupts the flow of concrete and prevents dripping.



Folding steps in order to prevent damage when filling with two truck mixers.



20

Quality for every load requirement

The concrete pump is exposed to different levels of stress depending on the type of concrete mix used, which is why Putzmeister wear parts are manufactured with different quality classes:

- **DURO 22**: versatile and inexpensive but with sufficient service life for nearly all concrete pump applications
- **Carbide**: high hardness values, 2 to 4 times longer service life compared to the deposition welded version
- Heavy-duty casting: not as resistant to wear as the DURO 22, however the absence of cracks is a distinct advantage as it provides greater resistance to shear wear and is therefore suitable for thin concrete and pumping to elevated locations

Economical compressor operating at 455 I/

min and generating 12 bar pressure – with compact dimensions, mounted behind the lateral underrun ride guard.





The ergonomic working platform with non-slip surface offers plenty of space for the machine operator.



The mobile bypass filter extends service life and means oil changes are less frequent.

Ideal dimensions for indoor and outdoor activities – The 20 and 30 m class



Contortionists with minimal space requirements – flexible, manoeuvrable and an essential addition to any project

Truck-mounted concrete pumps from the 20 to 30 m class can weave effortlessly through the heaviest inner city traffic and along narrow street gaps on 2 or 3 axles. Bridges and underpasses do not represent a hazard because the trucks are extremely low in height and can pass under almost any road structure. They also offer a host of advantages such as sufficient weight reserves to accommodate comprehensive accessories without exceeding the maximum permitted weight.

20-4

4-arm Z-roll fol	d system
Vertical reach	19.5 m
Horizontal reach	16.1 m
Depth of reach	11.1 m
Unfolding height	3.9 m

Extent of support Front 3.4 m 2.6 m Rear








4-arm Z-roll fold system Vertical reach 23.6 m Horizontal reach 19.7 m Depth of reach 14.5 m Unfolding height 4.9 m

Extent of support 5.6 m/4.4 m* Front 2.6 m Rear





* Option on 3-axis chassis

28-4

4-arm Z fold system Vertical reach 27.7 m

Horizontal reach 23.8 m Depth of reach 17.0 m Unfolding height 6.5 m

Extent of support 6.2 m/5.6 m* Front Rear 2.6 m



Depends on chassis

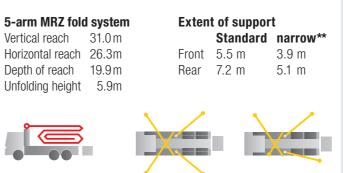








31-5



36-4

Front	Standard 5.5 m	
Front	55 m	0.0 m
	010 111	3.9 m
Rear	6.9 m	5.7 m
1	•	/

38-5

5-arm roll Z-folding		Extent of support		
Vertical reach	37.5m		Standard	narrow**
Horizontal reach	32.8m	Front	6.0 m	4.1 m
Depth of reach	25.3m	Rear	8.1 m	5.6 m
Unfolding height	7.4m			





Machines from this class utilise their full potential on the construction site: flexible booms with 4 or 5 arms that can operate precisely inside low buildings, tunnels or under bridges, with an unfolding height of below 4 m. Ideal for extremely efficient operation on small and medium construction sites.

** Dimensions of the smallest ESC support

Note: the illustrations may differ from series models. Subject to technical modifications and errors.








Long reach, compact folding The 40 and 50 m class

Medium class distributor booms with premium application possibilities

The perfect ratio of small support dimensions and a long reach make the 40 m class an all-rounder among truck-mounted concrete pumps. They can frequently be found on medium and large construction and civil engineering sites, often in a restricted space. Medium class machines are both powerful and flexible. Ingenious folding systems, predominantly the Z-roll version can fully extend to maximum reach and allow safe, smooth working progress with high-performance pumps in buildings with multiple storeys for example. Forces are transferred directly to the 4 support legs, which has a positive effect on pumping operations as well as the service life of the vehicle.



53-6



5-arm roll Z-folding			Extent of support		
Vertical reach	45.5 m	46.1 m		Standard	narrow*
Horizontal reach	40.5 m	41.1 m	Front	8.0 m	5.1 m
Depth of reach	32.8 m	32.4m	Rear	9.0 m	6.0 m
Unfolding height	11.1 m	11.1 m			
0		\mathbf{N}			
_i	=>				




Option of 4 or 5-axle chassis, depending on approval regulations and equipment

49-5

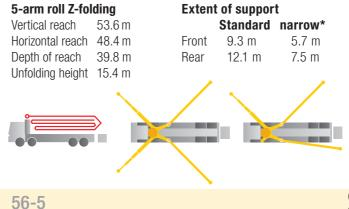
42-5

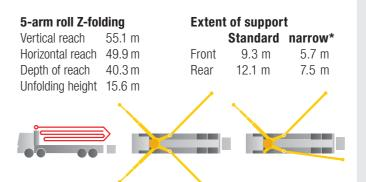
5-arm roll Z-fol	ding	Ex
Vertical reach	48.4 m	
Horizontal reach	44.5 m	Fro
Depth of reach	33.9 m	Re
Unfolding height	10.0 m	

xtent of support				
	Standard	narrow*		
ront	9.3 m	5.7 m		
ear	10.5 m	7.5 m		









* Dimensions of the smallest ESC support

Note: the illustrations may differ from series models. Subject to technical modifications and errors.





Option of 4 or 5-axle chassis, depending on approval regulations and equipment



Keeping the competition at arm's length The 60 m class


Gentle giants – vertical reach of almost 63 m

They specialise in large construction sites, but that does not mean that they take up a lot of space. The series standard assistance system (OSS) or safety system (ESC) for single-sided support enables the installation of large booms in tion machinery were applied to develop locations with restricted space. The extremely flexible machines have 5 or 6

arms and fully utilise their long reach right to the top storey of buildings.

30 years of know-how and experience in the design and manufacture of constructhese models.





62-6

6-arm roll Z-fol Vertical reach Horizontal reach Depth of reach Unfolding height	60.2/61.1 m*	Exten t Front Rear	t of suppor Standard 12.2 m 12.2 m	
 Incl. End hose elbow 				
63-5				
5-arm roll Z-fol Vertical reach Horizontal reach Depth of reach	62.1 m 58.1 m	Exten t Front Rear	t of suppor Standard 12.2 m 12.2 m	



** Dimensions of the smallest ESC support

Unfolding height 23.0 m

Note: the illustrations may differ from series models. Subject to technical modifications and errors.





When things get tight

Intelligent design, professional implementation for economical operation in special projects

City pumps never hang around for very long. These truck-mounted concrete pumps offer an economical solution specially designed for urban areas, narrow, complex construction sites and renovation work. Equipped with a powerful pump unit, they can perform several jobs per day, carry all the equipment needed to perform concreting work and handle the most challenging concrete mixes.

These specialist machines are also extremely easy to clean, maintain and operate and are a real pleasure to work with.

RoLine

The economical rotor pump with the right equinment for the job

the right equipment for t	ne jod
Pump	R 65
Output	58 m³/h
Pressure	25 bar
Hopper volume	400 I
Overall length / width	6.4/2.0 m
Support	not required

Saniermobil 1409 S

The professional refurbisher

with a wide range of accessories Dumn

BSF 1409 H 90/56* m³/h 70/112* bar 230 mm 1400 mm = Vehicle width



Moli 2110 HP

Mobile pipeline concrete pump for high-pressure delivery

Pump	BSF 2110 F
Output	106/69* m
Pressure	150/220*
Delivery cylinder Ø	200 mm
Delivery cylinder stroke	2100 mm
Width	= Vehicle w

ΗP n³∕h bar width

Moli 2116 H

Mobile pipeline concrete pump for standard applications

Pump	BSF 2116
Output	160/108
Pressure	85/108*
Delivery cylinder Ø	230 mm
Delivery cylinder stroke	2100 mm
Width	= Vehicle

6 H 8* m³/h bar n e width



* Rod/full side - maximum delivery rate and maximum concrete pressure cannot be achieved simultaneously.











Build on Putzmeister in service, parts, training

Everything that sets service apart


Swift assistance, meaningful advice and a reliable supply of genuine Putzmeister accessories and parts - in over 120 countries worldwide. This is what we at Putzmeister understand as first-class service.

Ideally placed to support you

We train our service technicians continuously, provide a close-knit information network and the latest equipment and consistently strive to meet our customers' needs.

Thanks to state-of-the-art technology, our employees have all the relevant technical information about your machine at their fingertips, should the need arise. Allowing us to provide you with the best possible support for emergencies, repairs or preventive maintenance.





Customer training benefit from expert knowledge

Practice-oriented learning offers many benefits: Your staff master the machine with all its special features, use the machine to optimum effect, reduce operating costs and avoid operating errors.

Our services for costeffective work

The Putzmeister service support points offer you these services - all provided by our experienced service staff

Mandatory machine inspection calculable costs instead of incalculable failures

Visual inspection and functional check of components for 100 % safety. The hydraulic system with cylinders, electrical system and core pump are also inspected.

Genuine parts for maximum availability

It goes without saying that we use only genuine Putzmeister parts in our workshops. This is the only way to guarantee consistent guality, checked for interoperability. And you can be absolutely sure that your machine meets the tough requirements with maximum performance and availability.



Excellent in guality and customer proximity

In case of need, you have two options: Either the service team visits you or you take your machine to one of our service workshops. The latest tools, software analysis solutions and genuine parts ensure that your machine is operable again immediately.

All Putzmeister workshops and the workshops of our international Putzmeister partners meet our high-quality standard. Especially when it comes to manufacturer's inspections and acceptance procedures in accordance with specifications.

Our range of training courses and seminars:

For concrete pump operators

- Training and development seminars on concrete pumps
- Training and development seminars on PUMI with piston and rotor pumps
- Regional/company seminars (in your region or on your premises)

For concrete pump mechanics

 Training and development seminars on concrete pump

For concrete pump machinists and mechanics

- Practical days in Aichtal
- on-the-job training

For workshop managers and foremen

- Putzmeister concrete pumps
- Qualification at the customer workshops for requisite maintenance work

Induction at handover everything correct from the outset

So you and your machinist can adapt perfectly to all special features and innovations.

100 hours of customer service - avoid potential sources of error

With this customer service you receive a status report on your concrete pump as per the Putzmeister service plan.

500 hours of customer service - protect your investment, retain your value

Our technical customer service team is the number one choice for checking the safety and wear of your machine. You receive a status report for this, too.

Training: Handover and induction,

Overview of current developments in



The new generations

Well-engineered down to the smallest detail – thanks to over 50 years of experience

Not just improved, but completely redesigned, resulting in the manufacture of an advanced generation of truck-mounted concrete pumps based on tried and tested principles. Countless suggestions from customers, machine operators, suppliers and Putzmeister employees have flowed into the project and combined to produce an innovation that excels in every respect. A completely redesigned model was de-vised and tested using state-of-the-art methods and scrutinised on every level – mostly with regard to the user. Comprehensive field tests more than confirmed the reliability and capability of the machine.



The most important innovations at a glance

- Low gross weight for the respective class including sufficient reserves for payload and operating materials
- Silent 4 or 5-arm distributor booms thanks to intelligent routing of the delivery line and the balanced design of the steel structure
- Efficient operation through consistently clever ergonomic design
- Even better safety through closer consideration for current standards and guidelines
- Service-friendly as a result of its optimised accessibility and bolted manufactoring concept
- Lower service costs thanks to maintenance-free components, fewer different components (e.g. only 3 standard delivery line bends) and lower volumes of operating materials (oil volume reduced by 30 %)

Note: the illustrations may differ from series models. Further brochures: Ergonic® CT 4690

Putzmeister Concrete Pumps GmbH

Max-Eyth-Straße 10 · 72631 Aichtal / Germany P.O.Box 2152 · 72629 Aichtal / Germany Tel. +49 (7127) 599-0 · Fax +49 (7127) 599-520 pmw@pmw.de · www.putzmeister.com

